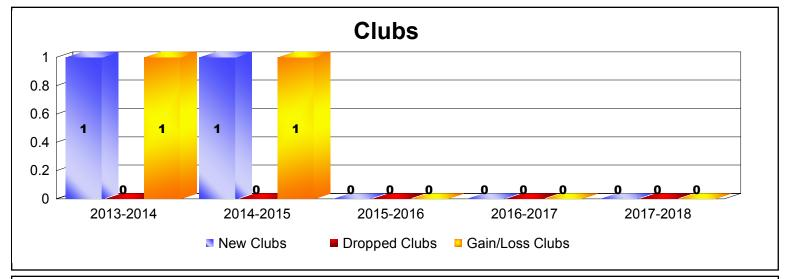
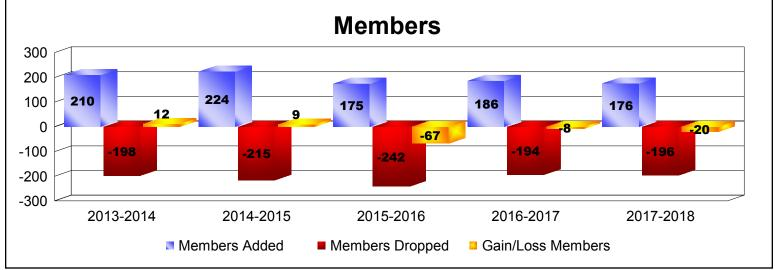
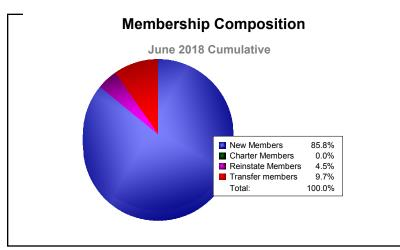
District 32 C

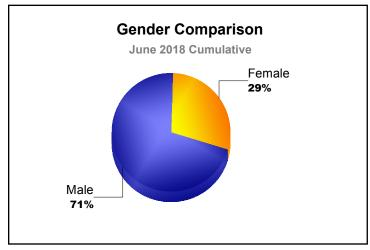
As of June 2018 Cumulative

Year	New Clubs	Dropped Clubs	Gain/ Loss Clubs	New Members	Charter Members	Reinstate Members	Transfer Members	Total Member Added	Total Members Dropped	Gain/ Loss Members
2013-2014	1	0	1	155	26	11	18	210	-198	12
2014-2015	1	0	1	173	30	6	15	224	-215	9
2015-2016	0	0	0	155	1	3	16	175	-242	-67
2016-2017	0	0	0	151	7	17	11	186	-194	-8
2017-2018	0	0	0	151	0	8	17	176	-196	-20
Average	0	0	0	157	13	9	15	194	-209	-15









MBR0065 Page 1 of 1 8/27/2018 9:26:18AM